

**CBRE** 

# DISCOVER THE GATEWAY EXPERIENCE



Dilettante Mocha Café



Vibrant atrium lobby



Putting green



Year-round tenant events



Take a break or casual meeting outdoors on the deck



Conference room



Conveniently located in south Bellevue, with easy access to downtown and the surrounding commuter freeways



Parking

- 3.7/1,000 SF
- Free surface parking with covered parking available




Operating expenses \$13.58/SF/Year






### AVAILABLE SPACE

SUITE	SQ. FT	AVAILABILITY	FLOOR PLAN	VIRTUAL TOUR	NOTES
SUITE 205	1,609	OCTOBER 1, 2025			
SUITE 325	5,204	NOW			MARKET READY SUITE
SUITE 360	2,590	NOW			
SUITE 455	2,719	NOW			MARKET READY SUITE






REFRESHED LOBBY



MARKET READY SUITES








NEW PUTTING GREEN

NEW DILETTANTE
MOCHA CAFE SERVING
TENANTS COFFEE,
BREAKFAST & LUNCH





OUTDOOR DECK
SPACE FOR
CASUAL MEETINGS
AND EVENTS



FOOD TRUCKS NEARBY DAILY



## TRANSIT & ACCESS



±10-minute walk from the East Main Light Rail station



Surrounding walking and bike trails



Direct access to I-405







#### **TIM OWENS**

+1 425 462 6913

tim.owens@cbre.com

### **LENNON ATTEBERRY**

+1 425 462 6991

lennon.atteberry@cbre.com

© 2025 CBRE, Inc. All rights reserved. This information has been obtained from sources believed reliable, but has not been verified for accuracy or completeness. You should conduct a careful, independent investigation of the property and verify all information. Any reliance on this information is solely at your own risk. CBRE and the CBRE logo are service marks of CBRE, Inc. All other marks displayed on this document are the property of their respective owners, and the use of such logos does not imply any affiliation with or endorsement of CBRE. Photos herein are the property of their respective owners. Use of these images without the express written consent of the owner is prohibited.PMStudio\_January2025



